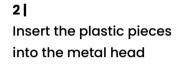
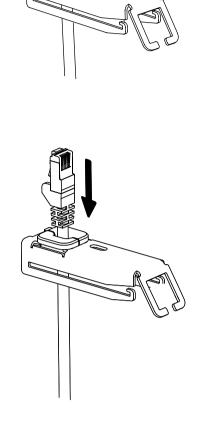


## How to assemble pullout

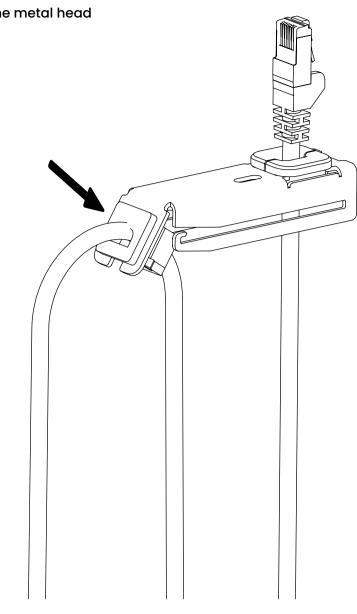
1| Firstly pass a cable through a metal piece

Put the plastic piece on the second one so that the cable gets in the middle

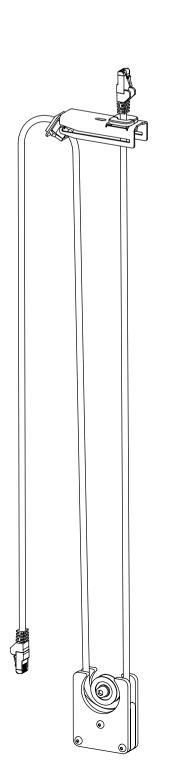




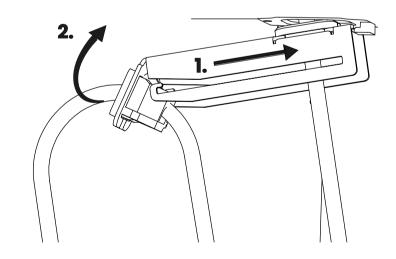
3 | Clip the plastic fastener on the cable to the metal head



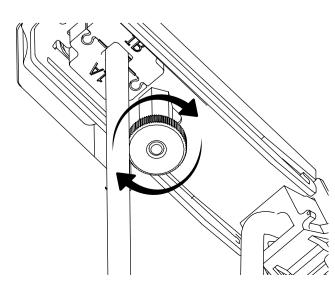
4 |
Put the cable into
the weight so that it fits
to the pulley's groove
in the weight

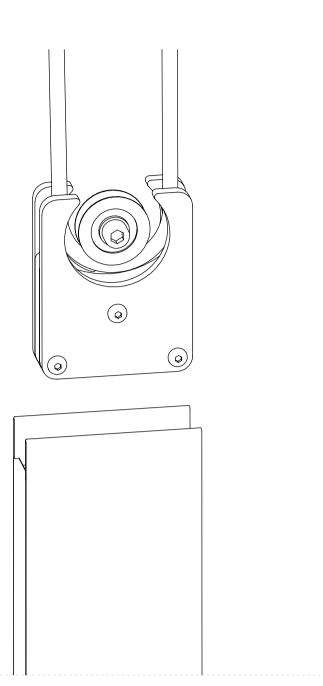


5 |
Follow direction of arrow **no. 1** to hook the metal piece on the panel. Arrow **no. 2** shows how to move the metal piece closer to the panel

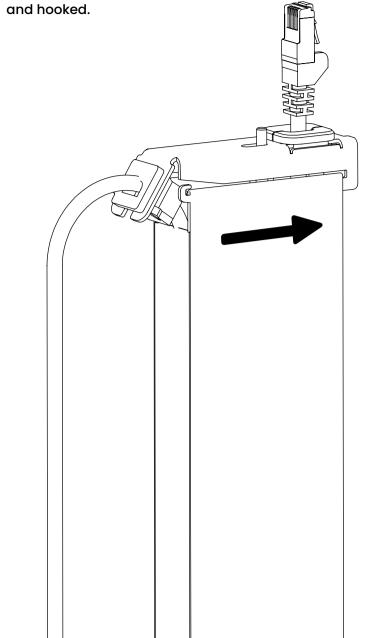


**6 |**Take the scalloped screw and screw the metal piece to the panel





8 | Place the bag on the metal head.
The are tunnels on the bag that should be passed through the metal head and hooked.



More details:



